INTERRA

iNode Logic Server



Product Code	ITR870-XXXX	
Power Supply	12 V - 2 A DC Power Supply	
CPU	ARM Cortex A7 Dual-Core 2x1.2 GHz	
Memory	1 GB DDR3	
Storage	8 GB EMMC	
os	Android	
Temperature	Operation (-20°C70°C)	
Range	Storage (-35°C100°C)	
Network	100 Mbps Ethernet and USB Wi-Fi	
RTC	System includes RTC with CR1220 battery	
Dimensions	170 x 65 x 90 mm (W x H x D)	

DESCRIPTION

Interra iNode Logic Server is designed to communicate between devices that are using different protocols and send telegrams/data to Building Management Systems (BMS). With iNode Logic Server, flexible and complex control configurations can be created. With its Node based programming/drag and drop editor enables to configure nodes, flows and dashboard to control the automation system.

MAIN FUNCTIONAL CHARACTERISTICS

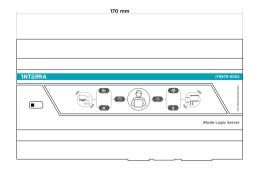
- Interra iNode Logic supports up to 10,000 different data points.
- iNode Logic Server can be configure by its web interface.
- User Interface (Dashboard) can be created with iNode Logic Server.
- iNode Logic Server comes with default and Interra Technology Nodes.
- iNode Logic Server has a default web interfaces which can be accessed by two ways:
 - a) Port 1880 must be used for Configuration Interface -> 192.168.1.250:1880
 - b) Port 9090 should be used for Admin Panel Interface -> 192.168.1.250:9090
- iNode Logic Server has 3 Input and 3 Output connectors.

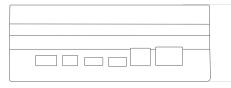
Default IP Configuration

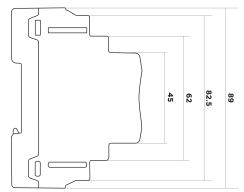
Login Name	admin
Password	Admin_123
Default IP Address	192.168.1.250

DIMENSIONS

 All values given in the device dimensions are millimetres.







MOUNTING AND SAFETY INSTRUCTIONS

- The device may only be installed and put into operation by a qualified electrician or authorized personnel.
- For planning and construction of electric installations, the appropriate specifications, guidelines and regulations in force of the respective country have to be complied.
- Do not connect the main voltage (230 V AC).
- Do not expose this device to direct sunlight, rain or high humidity.
- Clean the product with a clean, soft, damp cloth.
- Do not use aerosol sprays, solvents or abrasives that might damage the device.
- Installation only in dry locations and on a 35 mm DIN rail (TH 35).
- Accessibility of the device for operation and visual inspection must be provided.

MARKS

CE: The device complies with Electromagnetic Compatibility Directive (2014/30/EU) and Low Voltage Directive (2014/35/EC).

Tests are carried out according to EN IEC 62368-1:2020 and EN 50561-1:2013 standards.

